

Clinician Nexus – Adult Pathways Application

Account for Adult Pathways Applicants

Please make sure to follow the instructions when creating an account within Clinician Nexus and when submitting your application. Do not deviate from the application instructions.

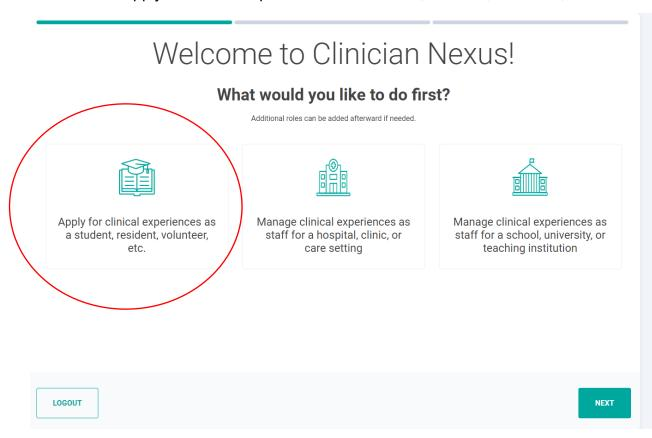
How to Create an Account

(Setting up an account is COMPLETELY FREE)

- 1. Go to https://app.cliniciannexus.com/
- Click "Join for free" Fill in your Name, Email, Create Password, and click the "I accept the End User License Agreement."

Welcome to Clinician Nexus Screen

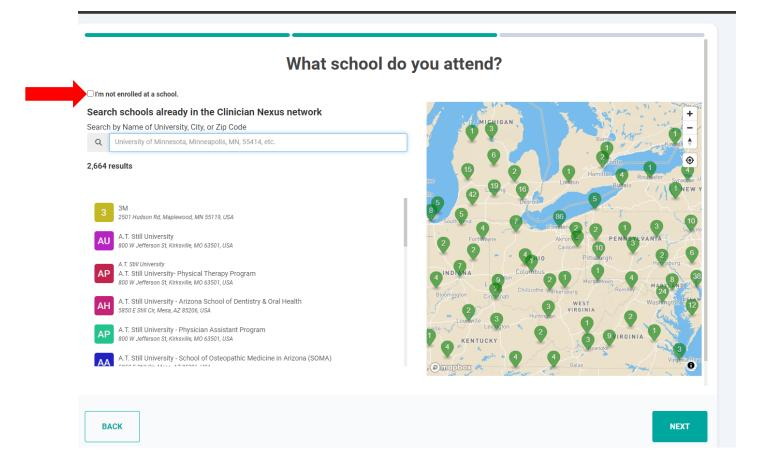
3. Click "Apply for clinical experiences as a student, resident, volunteer, etc."



March 2024 1



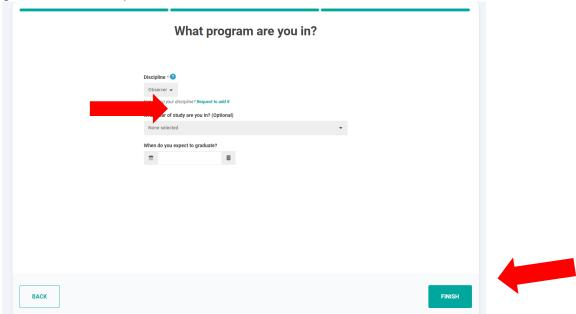
4. Click on "I'm not enrolled at a school" at the top if you are not enrolled in school or if your school is not listed. If your school is listed, then select your school's name.



March 2024 2



5. *Discipline:* **Select Observer**. There's no need to complete the year of study or graduation date question.



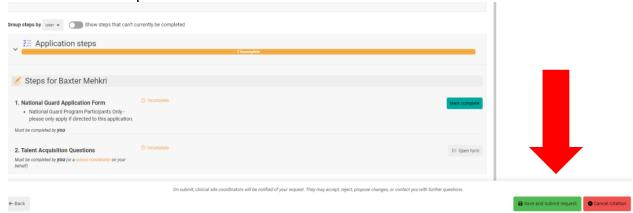
Once you select *Finish*, you will land on your Dashboard.



6. Once you create your account, click the below link to apply:

https://app.cliniciannexus.com/search/rotations/59619

7. Once you complete the application, make sure you click the green "Save and Submit Request" button



March 2024 3